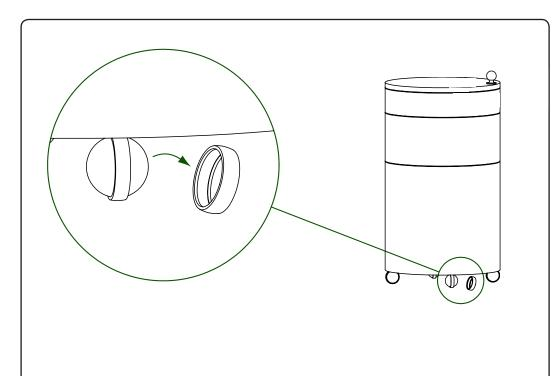
ASSEMBLY INSTRUCTIONS

BARBOY

Design by VERNER PANTON

VERPAN



Recommendation:

If the furniture is placed on a soft surface (wooden floor, linoleum etc.) it is recommended to keep the protective cover on the wheels to avoid scratching the floor surface.

Maintenance of Barboy

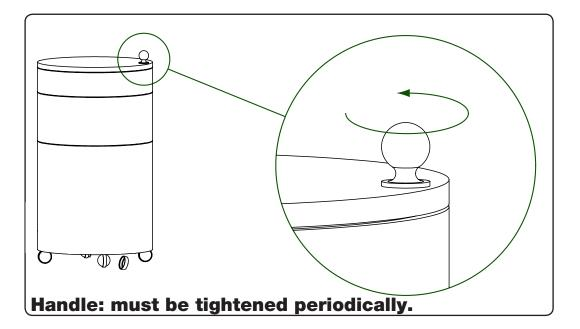
Wipe off with a damp cloth. Grease stains can be removed with soapy water. Don't use abrasive an cloth or substances as it will scratch the painted surface.

If the cassettes move too easily they can be strengthened by tightening the metal handle on the top of the Barboy (see drawing no. 3)

Slight tolerance in diameter of cylindermay occur.

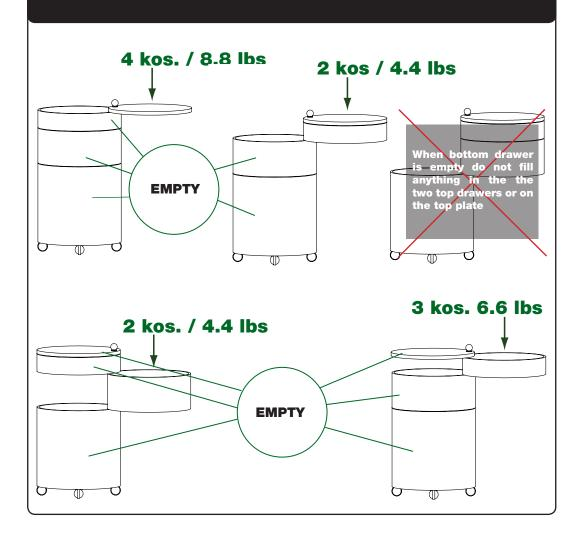
For indoor use only!

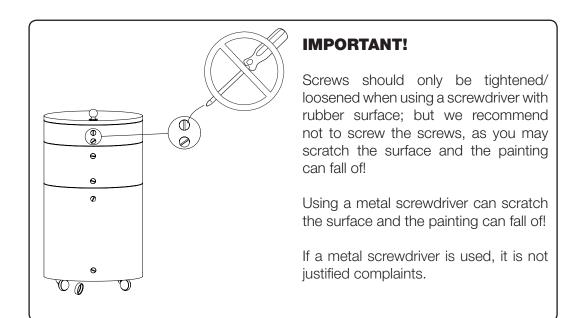
2



Barboy has fulfilled the requirements in EN 14749:2005 Domestic and kitchen storage units and worktops. The test has been performed by DAN-ISH TECHNOLIGICAL INSTITUTE.

If boxes are overloaded draws can hang. Please be aware of recommended max. weight in the following positions (no. 4 and 5). The stated max. recommended weight is based on the identity of the opposite unit(s) are empty.





4

DESIGNED IN THE PAST MADE FOR TOMORROW

VERPAN ApS

Egeskovvej 29 8700 Horsens Denmark

www.verpan.com

info@verpan.dk